



150KG FOUNDATION



MODULAR SUSTAINABLY DESIGN HARVESTED TIMBER



The contemporary modular design of the Orson suite allows customisation to suit most living spaces.



Swivel chair also available



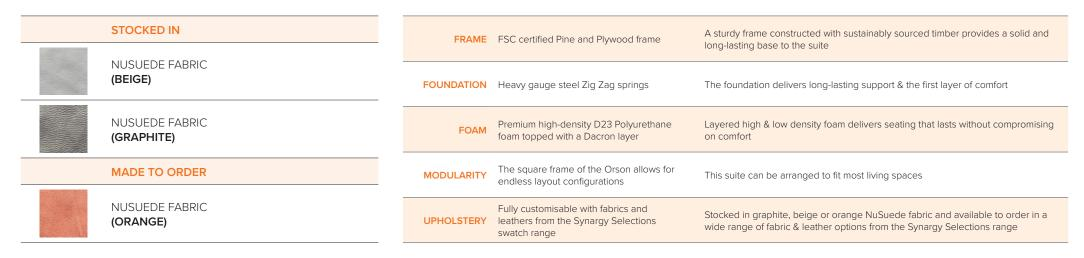




ORSON SUITE

COLOURS AVAILABLE

KEY FEATURES & BENEFITS



SALES COLLATERAL AVAILABLE

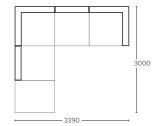
POS PAGE

A1 HANGING BANNER

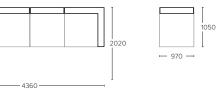
PRODUCT KNOWLEDGE TRAINING DOCUMENT

MEASUREMENTS

4 SEATER + OTTOMAN



CHAIR



Scan QR code to download this document (.PDF file)



